Model **DS 3207-3307**

Liquid Digital Sensor Array

Scanivalve

Data Sheet No. G522

Features

- · Intelligent pressure modules
- Ethernet TCP/IP "Network Ready"
- 0 1500 psi pressure range
- Temperature compensated sensors
- Liquid pressure measurement (psid, psig, psia)
- "All Media" compatibility
- Time stamped data available
- 500 samples/channel/second



The DSA3200/3300 series pressure acquisition systems represent the next generation of multi-point electronic pressure scanning. Model DSA3207/3307 Digital Sensor Array, incorporates 2 to 16 temperature compensated media isolated piezoresistive pressure sensors.

Each DSA module also contains RAM, a 16 bit A/D converter, and a microprocessor using VX Works real time operating system, in a compact self-contained module. The result is a network ready intelligent pressure scanning module for "all media" service.

The microprocessor compensates for environmental temperature changes and performs engineering unit conversion. Pressure data are output in engineering units via Ethernet using TCP/IP protocol.

Applications

The DSA3207/3307 Digital Sensor Array is a rugged design for use with turbine and diesel engine test applications, or any liquid measurement application. It is ideal for industrial pressure measurement where long calibration intervals are required and temperatures can vary greatly. An optional heater kit is available for temperatures down to -20° C. DSA firmware allows for liquid head correction and online rezeroing of the pressure sensors.



DSA3307/Base with 8 ea. Sensor packs

There are 3 configurations listed below available for measuring liquids:

- Gauge measurement (wet/dry)
- Absolute measurement (wet)
- Differential measurement (wet/wet)

Model DSA3207—Gauge & Absolute (wet/dry)

This model contains a stainless steel diaphragm isolating the measurement side of each pressure transducer from the media. The back side of the gauge transducer must be dry. This design also contains a bleed valve per transducer for venting gas bubbles from the input lines. These individual bleed valves also allow for back filling the DSA input lines.

Model DSA3307—Differential (wet/wet)

This NEW model DSA3307 contains 2-16 single sensing element pressure transducers that are isolated from the media on both sides by a 316L stainless steel diaphragm.

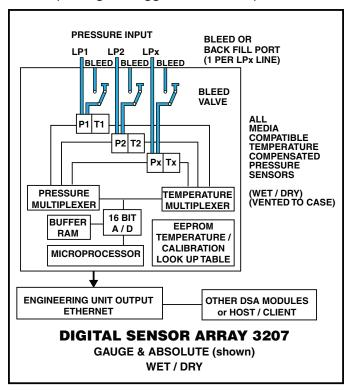
It is used in applications for measuring flow or when measuring high line low differential liquid measurements.

DSA® is a registered trademark of Scanivalve Corp. LabVIEW® is a registered trademark of National Instruments. Swagelok® is a registered trademark of Swagelok Corp. Viton® is a registered trademark of Dupont Dow Elastomers.

DSAModule

On-line Sensor Compensation Calibration

Each DSA3207/3307 piezoresistive pressure sensor is isolated from the media to be measured by a stainless steel diaphragm and body. This pressure sensor package is rugged and field replaceable.



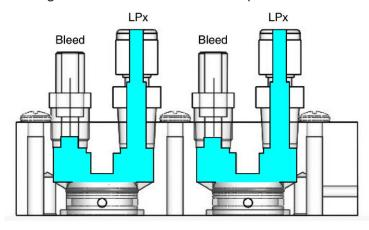
The pressure sensors are factory calibrated over their full pressure and temperature ranges. The resultant calibration data are stored in a 60 plane pressure/temperature look-up table in memory. A re-zero calibration can be performed on demand. Each pressure sensor's offset is then updated and saved in flash memory.

As the sensor bridge temperature changes, the microprocessor selects the appropriate temperature plane or interpolates between planes to correct the pressure reading. This on-line calibration corrects for zero drift and liquid head pressure, thus assuring a long term 6 month accuracy.

Each pressure input channel is isolated and independent. Up to 8 pressure ranges can be incorporated into one module. In addition, each pressure input channel can be a different fluid.

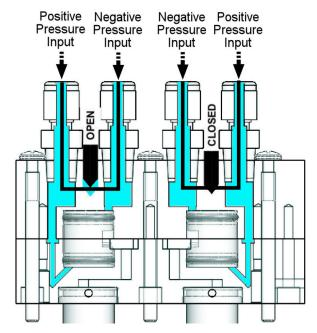
Gauge & Absolute (wet/dry)

Model DSA3207 contains a stainless steel diaphragm isolating only the measurement side of the pressure transducer, the backside must be dry. This design also contains a bleed valve per sensor.



Differential (wet/wet)

Model DSA3307 contains a single sensing element pressure transducer that is isolated from the media on both sides by a 316L stainless steel diaphragm. A shunt-purge valve is installed to provide flow between the positive and negative pressure inputs and allow gas bubbles to be purged from the system.



Each DSA module has a unique, factory set, MAC address. The IP address of the DSA module is user configurable.

DSA3207/3307 System Network

The DSA3207/3307 module interfaces directly to a PC, host computer, or over an Ethernet network. Up to 1024 nodes (DSA or DTS modules, or 3rd party devices) may be connected on one subnet.

Data are transmitted via Ethernet TCP/IP or UDP 10BaseT in Engineering units using ASCII or binary format. Data are transmitted at a maximum of 500 samples/channel/sec.

Scanivalve's optional Configuration Utility (includes LabVIEW®2009 runtime engine) is designed to assist a user in configuring the DSA modules. Also available is a Scanivalve Software Development kit for LabVIEW® 2009 for users who want to write their own detailed data acquisition program in LabVIEW®. This Development Kit includes examples and the Configuration Utility.

Specifications

Inputs (Px): 2 up to 32 1/8 inch Swagelok®

stainless steel fittings

PRESSURE ACCURACY (%F.S.)

FILL	JOUNE		ACCURACT (781.5	CONACT (701.3.)	
	NGES osi)	GAUGE	ABSOLUTE*	DIFFERENTIAL	
	1	N/A	N/A	Contact Factory	
	5	±0.20%	N/A	±0.50%	
	15	±0.12%	±0.12%	±0.50%	
;	30	±0.12%	±0.12%	±0.50%	
	50	N/A	N/A	±0.50%	
1	00	±0.12%	±0.12%	±0.50%	
2	50	±0.12%	±0.12%	N/A	
3	00	N/A	N/A	±0.50%	
5	00	±0.15%	N/A	N/A	
1000)-1500	±0.30%	N/A	N/A	

^{*} Accuracy is dependent upon performing CALB

Resolution: 16 bit

Scan Rate: 500 samples/channel/sec EU

Communication: Ethernet 10baseT

Protocol: TCP/IP or UDP

Operating

Temperature: $0-60^{\circ}$ C **With heater** -20 to 60° C

Temperature Compensated

Range: $0-69^{\circ}$ C

Mating

Connector Type: I/O: PTO6A-8-4S-SR

Power: Bendix PTO6A-8-3S,

3 pin female Trigger: Bendix JT06RE8-6S-SR, 6 pin female

Power

Requirements: 28Vdc nominal @ 400 mA

(20-36 Vdc)

External Trigger: 6.5 mA at 9-15Vdc minimum edge sensing

Maximum overload sensor pressures without damage

	DSA3	307	DSA3207			
sensor pressure range (psi)	maximum line pressure applied equally both sides (psi)	maximum overload pressure ap- plied to one side only (psi)	maximum overload pressure (psi)			
1	50	5	2			
5	100	15	10			
15	100	45	30			
30	100	90	60			
50	250	150	N/A			
100	250	250	200			
250	N/A	N/A	500			
300	500	500	N/A			
500	N/A	N/A	1000			
1000	NA	N/A	2000			
1500	N/A	N/A	2000			

Media Compatibility: Water, fuel oil, lubricating oils

on sense side only of

transducers

Wetted parts are constructed from 300 series stainless steel. Note: Standard internal O-rings are BUNA-N. Consult factory for optional internal o-ring materials such as Viton or

Neoprene®.

Weight: DSA3207: 9.5 lbs. (4.31 kg)

With 8 ea. DSA3007/2LPx

installed.

DSA3307: 15.5 lbs. (7.03 kg) With 8 ea. DSA3307/2DLPx

installed.

Total Thermal Error
Over 0-60° C Range:

+/- .003% F.S./° C

Ordering Information/ Dimensions

Ordering DSA3207 or DSA3307 is done in two parts:

1. Base—The base contains all of the electronics, connectors, firmware, and up to 8 blanking plates filling up unused spaces.

Scanco No. DSA3207/Base (gauge or absolute) Scanco No. DSA3307/Base (differential)

(Transducers ordered separately - see below)

2. Pressure Transducer Two Pack—The transducer package contains 2 each isolated pressure transducers of the same pressure range. Order 1 up to 8 sensor packs for each DSA3207/3307 Base. Up to 8 different pressure ranges can be connected on one base.



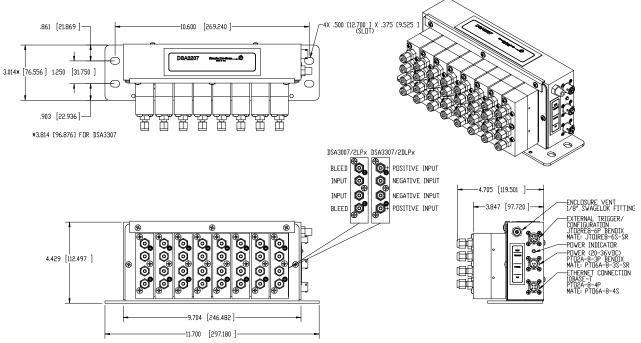
Scanco No.

DSA3307 /
DSA3007 (psig, psia)
DSA3307 (psid only)

BUNA-N

Elastomer
-BUNA-N (standard)
-Neoprene®
-Viton

DSA3207/16LPx and DSA3307/16DLPx Inches [mm]



*Each DSA module comes with the mating trigger, Ethernet, and power connector.

Scanivalve Headquarters 1722 N. Madson Street Liberty Lake, WA 99019 Tel: 509-891-9970 800-935-5151

800-935-5151 Fax: 509-891-9481

e-mail: scanco@scanivalve.com

